FLORIDA SURPLUS LINES SERVICE OFFICE FLPREMUM REPORT A MONTHLY SNAPSHOT OF THE FLORIDA SURPLUS LINES MARKET

FEBRUARY 2025

MONTHLY PREMIUM BREAKDOWN

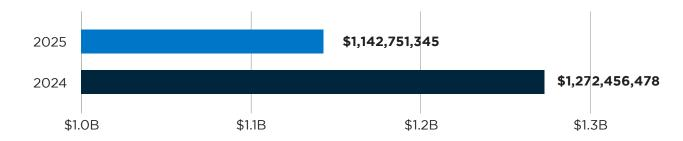
	PREMIUM	
	2025	YoY % Change*
JANUARY	\$1,362,673,373	9%
FEBRUARY	\$1,142,751,345	-10%

MONTHLY POLICY COUNT BREAKDOWN

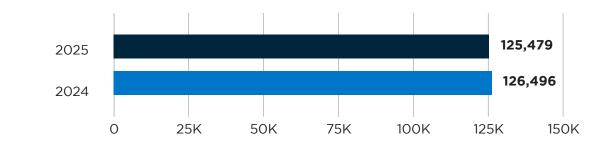
2025 YoY % Change* Average Cost Per Policy YoY % Change* JANUARY 127,869 22% \$10,657 10% FEBRUARY 125,479 -1% \$9,107 -9%	POLICY COUNT									
		2025		-						
FEBRUARY 125,479 -1% \$9,107 -9%	JANUARY	127,869	22%	\$10,657	10%					
	FEBRUARY	125,479	-1%	\$9,107	-9%					

*Percentage of change based on same reporting period in 2024 and 2025.

PREMIUM COMPARISON 2025 VS. 2024



POLICY COMPARISON 2025 VS. 2024

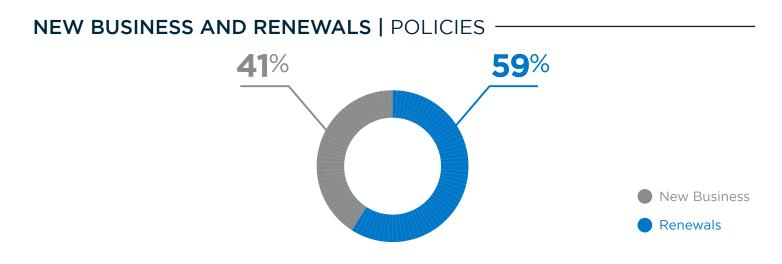


© 2025, Florida Surplus Lines Service Office. All Rights Reserved. Any reproduction, distribution, transmission, publication, or use requires the prior written permission of the Florida Surplus Lines Service Office.



FLORIDA SURPLUS LINES SERVICE OFFICE 1441 MACLAY COMMERCE DRIVE, SUITE 200 TALLAHASSEE, FL 32312 800.562.4496 | WWW.FSLSO.COM | INFO@FSLSO.COM A MONTHLY SNAPSHOT OF THE FLORIDA SURPLUS LINES MARKET

FL PREMIUM REP



TOP 10 LINES OF BUSINESS | FEBRUARY -

			PREMIUM				
Rank	Coverage	Premium	YoY % Change*	Policy Count	YoY % Change*	Average Cost Per Policy	YoY % Change*
1	COMMERCIAL PROPERTY	\$375.6M	-10%	20,333	13%	\$18,475	-20%
2	COMMERCIAL GENERAL LIABILITY	\$194.9M	-12%	20,570	-1%	\$9,473	-11%
3	EXCESS COMMERCIAL GENERAL LIABILITY	\$97.7M	-10%	2,942	-5%	\$33,194	-6%
4	COMMERCIAL PACKAGE	\$58.5M	-21%	8,097	-1%	\$7,228	-20%
5	HOMEOWNERS - HO-3	\$40.1M	1%	5,704	-20%	\$7,033	27%
6	BUILDERS RISK - COMMERCIAL	\$34.4M	-25%	557	10%	\$61,691	-32%
7	WINDSTORM AND/OR HAIL - COMMERCIAL	\$25.8M	-32%	1,431	41%	\$18,001	-52%
8	MISCELLANEOUS E&O LIABILITY	\$24.6M	-11%	1,825	7%	\$13,460	-17%
9	COMMERCIAL UMBRELLA LIABILITY	\$18.2M	-14%	667	5%	\$27,265	-18%
10	HOMEOWNERS - HO-6 CONDO UNIT OWNERS	\$17.2M	32%	7,221	17%	\$2,382	14%

* NOTE: The YOY Percent of Change are calculated as a comparison between FEBRUARY 2025 and FEBRUARY 2024.

Numbers may slightly differ from prior publications since historical stats are continually adjusted to reflect cancellations and backouts.

© 2025, Florida Surplus Lines Service Office. All Rights Reserved. Any reproduction, distribution, transmission, publication, or use requires the prior written permission of the Florida Surplus Lines Service Office.



FLORIDA SURPLUS LINES SERVICE OFFICE 1441 MACLAY COMMERCE DRIVE, SUITE 200 TALLAHASSEE, FL 32312 800.562.4496 | WWW.FSLSO.COM | INFO@FSLSO.COM