

PREMIUM & POLICY

Monthly Breakdown

		Premium	Poli	су
	2024	YOY % Change*	2024	YOY % Change*
April	\$2.0B	34%	133K	16%
May	\$2.0B	11%	134K	5%
June	\$1.8B	-9%	136K	3%

Quarterly Breakdown

		Premium	Polic	су
	2024	YOY % Change*	2024	YOY % Change*
Q1	\$3.9B	16%	332K	6%
Q2	\$5.8B	10%	402K	8%
YTD	\$9.7B	12%	734K	7%

^{*}Percentage of change based on same reporting period in 2023 and 2024.

© 2024, Florida Surplus Lines Service Office. All Rights Reserved. Any reproduction, distribution, transmission, publication, or use requires the prior written permission of the Florida Surplus Lines Service Office.

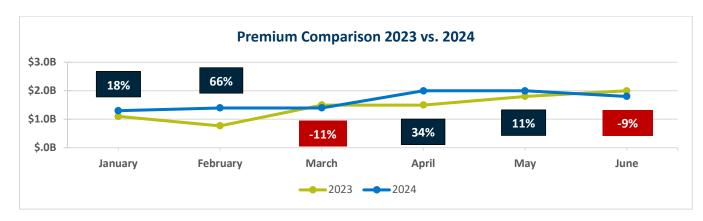


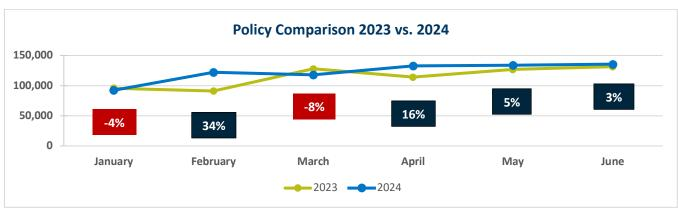






PREMIUM & POLICY





© 2024, Florida Surplus Lines Service Office. All Rights Reserved. Any reproduction, distribution, transmission, publication, or use requires the prior written permission of the Florida Surplus Lines Service Office.



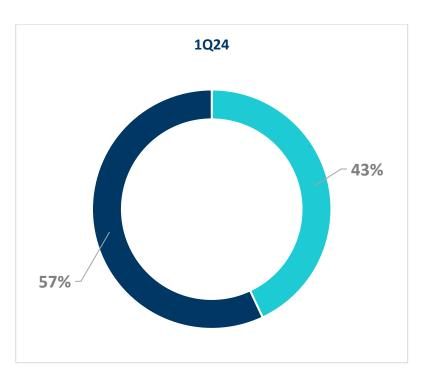


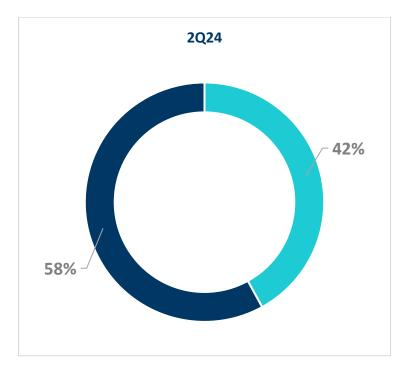


1441 MACLAY COMMERCE DRIVE, SUITE 200 • TALLAHASSEE, FL 32312



NEW BUSINESS & RENEWALS





New Business

Renewals

© 2024, Florida Surplus Lines Service Office. All Rights Reserved. Any reproduction, distribution, transmission, publication, or use requires the prior written permission of the Florida Surplus Lines Service Office.











LINES OF BUSINESS FOR JUNE

Coverage	Premium	YOY % Change*	Policy Count	YOY % Change*	Average Cost Per Policy
Commercial Property	\$901.6M	-16%	19,237	-3%	\$46,870.50
Commercial General Liability	\$234.1M	12%	20,019	9%	\$11,695.17
Excess Commercial General Liability	\$103.5M	34%	3,236	16%	\$31,987.96
Commercial Package	\$80.4M	-11%	8,134	-2%	\$9,889.81
Homeowners - HO-3	\$68.6M	23%	11,218	37%	\$6,111.96
Windstorm and/or Hail - Commercial	\$51.9M	-31%	1,228	14%	\$42,272.85
Builders Risk - Commercial	\$51.0M	0%	443	-1%	\$115,097.04
Miscellaneous E&O Liability	\$24.4M	4%	1,605	-2%	\$15,207.78
Condominium Package - Commercial	\$23.5M	28%	265	47%	\$88,568.08
Homeowners - HO-5	\$21.5M	45%	723	-25%	\$29,696.79

^{*} NOTE: The Difference and Percent of Change are calculated as a comparison between JUNE 2024 and JUNE 2023.

Numbers may slightly differ from prior publications since historical stats are continually adjusted to reflect cancellations and/or backouts.

© 2024, Florida Surplus Lines Service Office. All Rights Reserved. Any reproduction, distribution, transmission, publication, or use requires the prior written permission of the Florida Surplus Lines Service Office.



